
6 Tonne Power Swivel

KEY FEATURES & BENEFITS - MACH2266



The Thwaites 6 Tonne Power Swivel, Stage V dumper is manufactured with contractors and hirers in mind – ensuring operator safety, reducing risk on site and improving performance. The Power Swivel skip enables a 90° rotation left and right, allowing the machine easier access to tip loads in restricted areas, giving the operator greater control and reducing risk on site.

Powered by a 3.6L Deutz turbo diesel engine fitted with a DPF to comply with EU stage V emission regulations, you benefit from 55.4 kW peak power, 405 Nm of torque and no AdBlue requirement. The Thwaites 6 Tonne Power Swivel is also available with a Powershift Transmission.

Thwaites 6 Tonne machines are available in a range of configurations to suit your needs including:

- > 6 Tonne Power Swivel with Cab
- > 6 Tonne Front Tip with Cab
- > 6 Tonne Front Tip

A Spring Activated Hydraulic Release (SAHR) Handbrake, 5" screen displaying 150° around machine visibility, hi-vis steps, LED road lights and amber LED beacon are all fitted as standard. Optional extras include a green LED beacon, GPS speedometer and Trackunit.

Safe, compliant and competitive.





Snap this QR code from your smart phone for more information



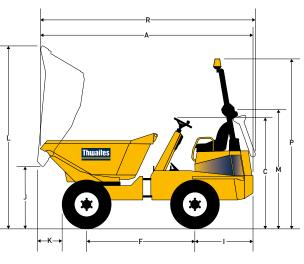
GET THE JOB DONE.





6 Tonne Power Swivel

DIMENSIONS & SPECIFICATIONS - MACH2266



Weight	Unladen Shipping	4540 kg 4416 kg
Capacities	Max safe load Heaped Struck Water	6000 kg 3150 litres 2550 litres 1650 litres

Engine

- Deutz TCD 3.6 L4, water-cooled, 4-cylinder, charged air cooled turbo, fuel injected diesel and after treatment Diesel Particulate filter
- > Power 55.4 kW/ 74 bhp at 2200 rpm
- > Torque 405 Nm (299 lbf ft).

Noise Levels

> Operator's ear 84 LpA / airborne level 102 LwA

Transmission

> Torque converter four speed forward and reverse Powershuttle transmission, column mounted speed and directional control lever

Speeds	Forward and Reverse		
	1	5.0 km/h	(3.1 mph)
	2	8.0 km/h	(5.0 mph)
	3	15.1 km/h	(9.3 mph)
	4	27.7 km/h	(17.3 mph)

Brakes and Axles

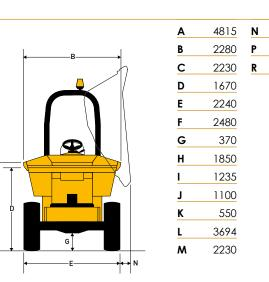
> Totally enclosed multiplate oil-immersed discs mounted on both axles & auto wear adjustment

> Hand operated parking brake (SAHR)

Kinglink Chassis

Thwaites

> Constructed from folded steel plate, with three point Kinglink giving articulation and oscillation for better stability, traction and safety on site



(mm)

100

3430

5082

Skip

- > Hydraulically operated, 8 mm steel base plate
- > Skip mouth & sides reinforced with box sections
- > Power Swivel skip enables a 180° rotation

Seating & Controls

- > Adjustable suspension seat with high-vis seat belt
- > Clear operators display unit contains all warning lamps

Service Access

- > Lockable engine cover for ground level service points
- > Rear chassis panel can be hinged back on retainers

Electrics

- > Fuse & relay are housed on a central power distribution board
- > Main harness is fully enclosed in solid conduit and incorporates the engine diagnostic port

Steering and Hydraulics

- > Hydraulic power steering
- > Return line filtration for all services
- > Hydraulic test point fitted as standard

Tank Capacities	Fuel Hydraulic	72 litres 50 litres
Turning Circle	12m	

Standard Equipment

- > Full LED road lighting incl. DRL (Daylight Running Lights)
- > Camera and dashpanel monitor
- > Reverse alarm
- > LED beacon, fan guard

Optional Equipment

- > Road mirrors
- > Wheel nut indicator
- > GPS speedometer



Thwaites Ltd. Learnington Spa, Warwickshire, CV32 7NQ. England Tel +44 (0) 1926 422471 www.thwaitesdumpers.co.uk



Images are representative, but specific details or equipment may vary by country. We reserve the right to change any and all specifications without prior notice. **01/2022**